Application of Animal Manure/Compost in an Irrigated Oat/Corn Rotation

Ed Martin

Dept. of Ag. & Biosystems Engineering

Maricopa Agricultural Center University of Arizona

Cohorts and Collaborators

- Robert Freitas, Assoc. in Extension; Agricultural and Biosystems Engineering
- Martin Karpiscak, Research Scientist; Office of Arid Land Studies
- Charles Gerba, Professor; Soil, Water and Environmental Sciences
- Jennifer Jannusch, Research Asst.; Agricultural and Biosystems Engineering
- Donald C. Slack, Professor and Head; Agricultural and Biosystems Engineering
- Michael Ottman, Extension Agronomist; Plants Sciences

The Problem

The recently enacted ruling regarding the application of animal waste on agricultural lands by CAFOs has caused many questions to rise

The ruling calls for a balance between the amount of nutrients added by the manure and the amount used by the plants and held by the soil

The Problem

In essence, a CAFO owner cannot apply animal waste in excess of the expected plant uptake and the soil's ability to hold the nutrients applied.

The limiting nutrients that were chosen were nitrogen and phosphorus – each state could determine which nutrient would be the limiting nutrient.

The Objective

In Arizona, nitrogen was considered to be the limiting nutrient since surface water is not prevalent.

The objective was to use manure/compost in an oat/corn production system and assess whether there was nitrogen buildup in the soil.



In this study we looked at the soil, soil water and plant.

We analyzed for bacteria (E. Coli, Listeria, coliphage), estrogenic activity, and nitrogen, phosphorus and EC.



The Soil Biological – *Listeria*, *E. Coli*, coliphage Nutrient loading – N and P Salt accumulation - EC


Soil Sampling

➤ The soil was sampled prior to the initiation of the study to determine the levels of N, P, EC as well as any biological activity, namely *Listeria*, *E. Coli* and coliphage.

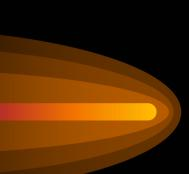
➢ In order to get a clean sample, a plastic insert was used with the Giddings soil sampler. The auger and other equipment were rinsed with bleach and soaked in sodium thiosulfate to assure no contamination.














Once the sample was taken, the tubes were sealed and sent to the lab where they were cut into three pieces:

- **≻0-15** cm
- ≻15-30 cm
- ≻30-60 cm

> Each of these samples were analyzed for the presence of the three bacteria.











Samples were also taken to analyze for N, P and EC

➢Nitrogen

≻Nitrate - RFA

➤Ammonium - RFA

TKN - Digestion

Phosphorus – **RFA**

EC - Electrode



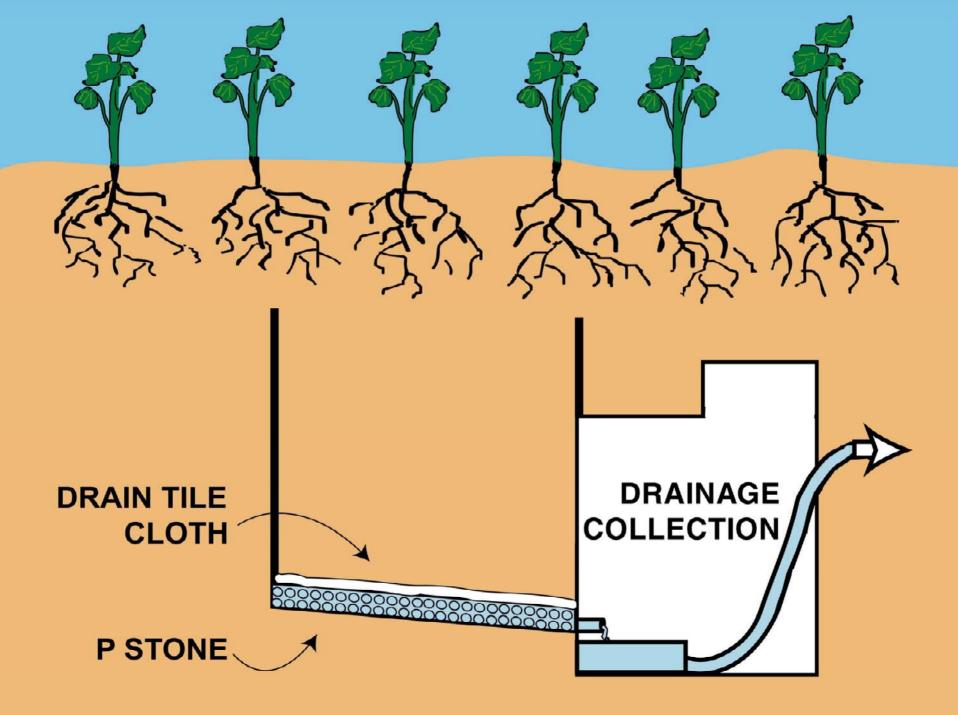


Soil Water

Drainage Lysimeters

 Biological – Listeria, E. Coli, coliphage and Estrogenic Activity (endocrine disruptors)
 Nitrate

Suction Lysimeters Nitrate



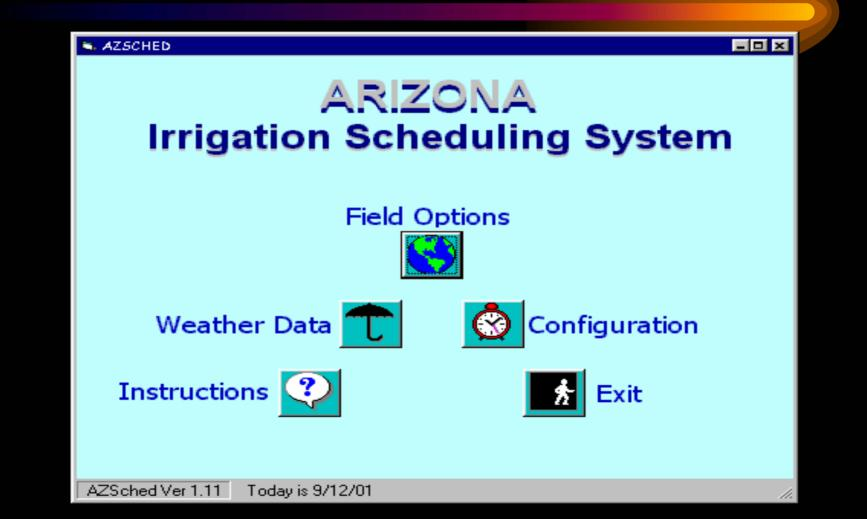




The Plant
Biological – *Listeria*, *E. Coli*, coliphage
Nitrogen (TKN)
Yield

Repetition 4			Repetition 3			Repetition 2			Repetition 1		
Plot	Plot	Plot	Plot	Plot	Plot	Plot	Plot	Plot	Plot	Plot	Plot
12	11	10	9	8	7	6	5	4	3	2	1
Μ	Ν	С	С	М	Ν	N	С	М	М	N	С
				L			L			L	
Irrigation Ditch											

Irrigation - AZSCHED



Addition of Manure and Compost

Manure and compost were added, using a spreader, in the amount determined to be removed in the harvest.

Nitrogen concentration was determined by Kjeldahl digestion and KCl extract.

Nitrogen Analysis

Ammonium – KCl extract
 Nitrate – KCl extract
 Organic Nitrogen – TKN minus ammonium

Total Nitrogen – TKN plus nitrate







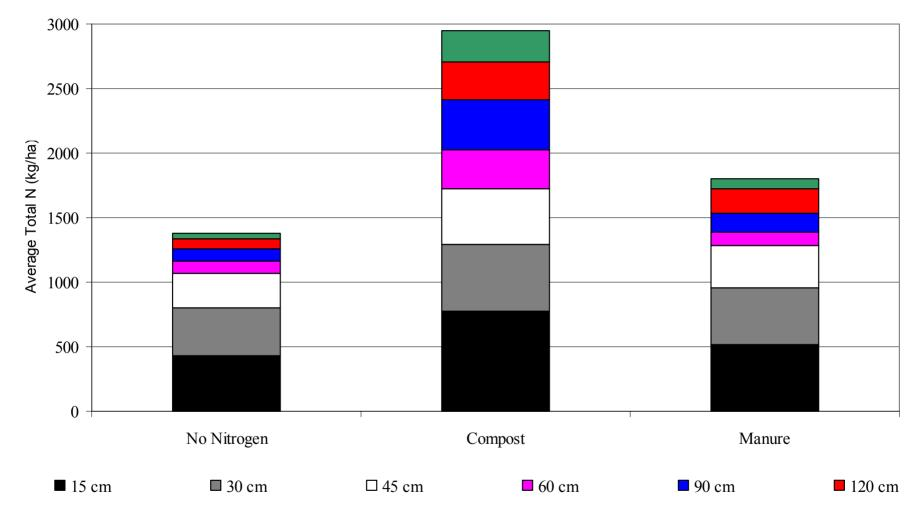
RESULTS



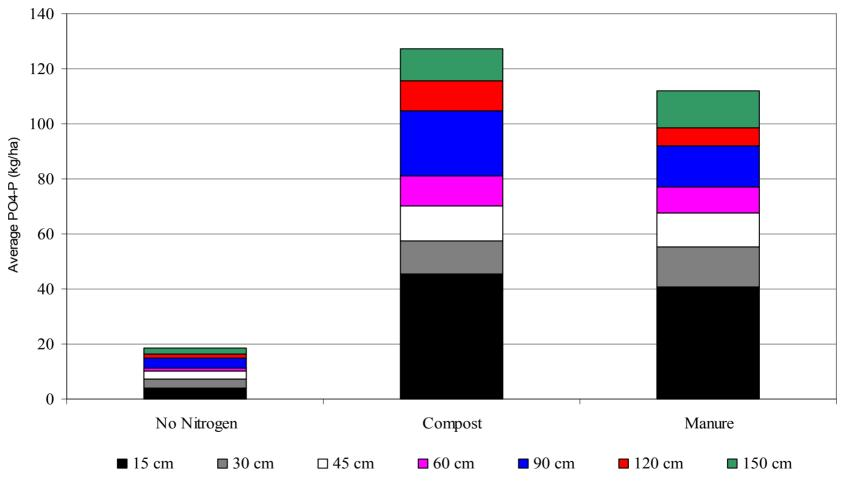
Initial Soil Sampling

- The initial soil sampling showed that the all plots contained *E. Coli* and some coliphage. However, *Listeria* was not present in the any of the soil samples
- Elemental analysis showed that the manure and compost plots had elevated levels of nitrogen and phosphorus. This was probably due to the previous study which also included applications of manure and compost on the same plots.

Total Soil Nitrogen August 2002



Soil Phosphorus August 2002

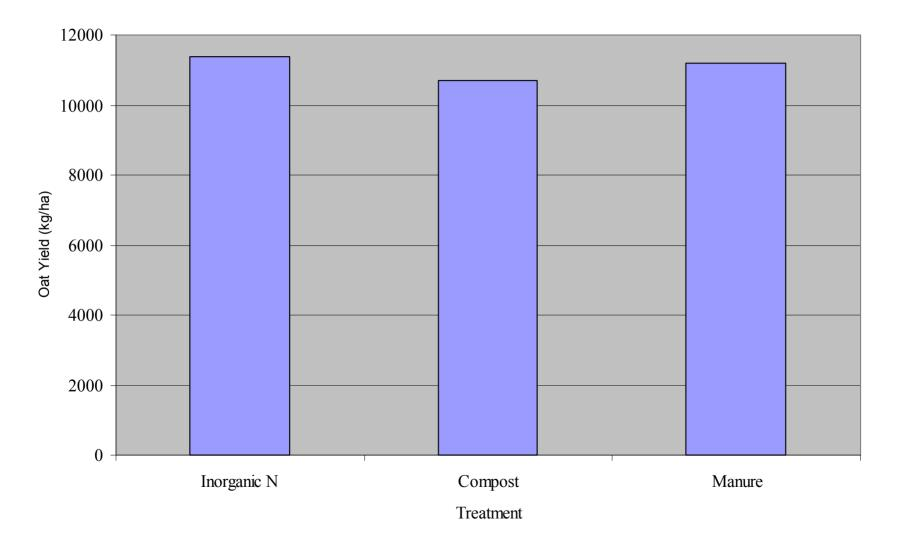


Oat Yield

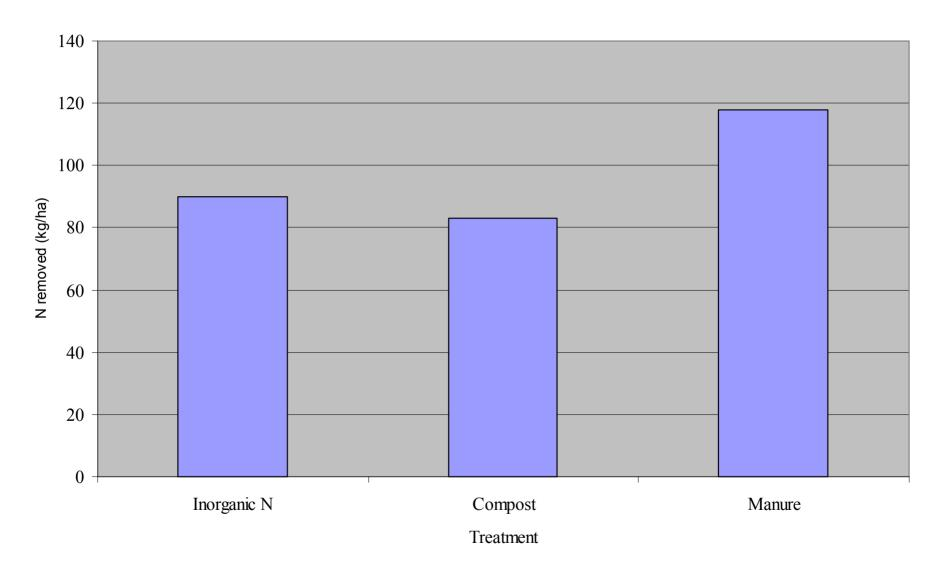
The yield was the same for the three treatments. Although the manure and inorganic treatments averaged higher, there was no statistical significance between treatments.

Nitrogen removed ranged from 83-118 kg/ha but the treatments differences were not significant.

Oat Yield



Nitrogen Removed in Oat Harvest



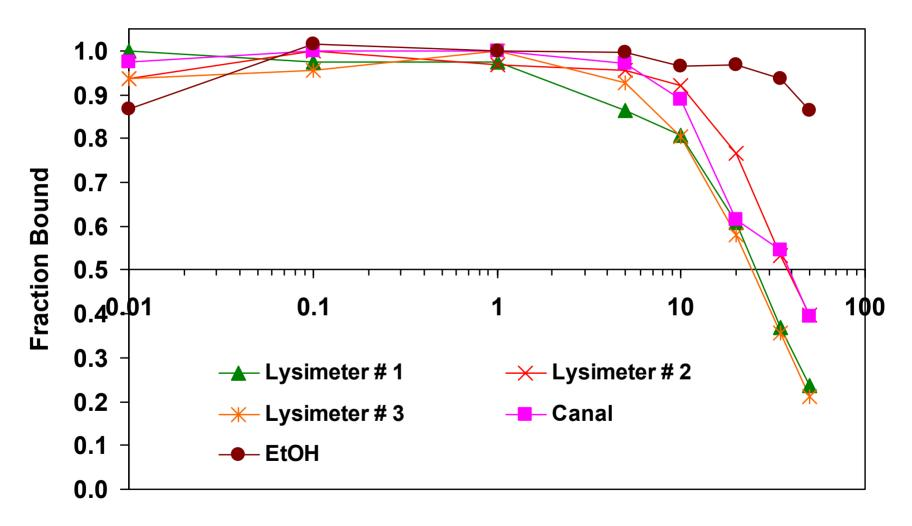
Bacterial Analysis

- Soil water (from the drainage lysimeters) and the irrigation water showed no *Listeria* present in any samples.
- E. Coli was found in 2 of 8 irrigation water samples and 1 of 7 drainage samples.
- > Two drainage samples tested positive for coliphage.
- Only one plant sample (compost plot) tested positive for *E. Coli*. All others tests were negative.

Estrogenic Analysis

Results indicate that estrogenic activity is consistently detected in the lysimeter samples.

The irrigation canal water is less estrogenic, indicating addition of compounds exhibiting estrogenic activity during percolation of the water to the lysimeters.



% Sample in assay mixture

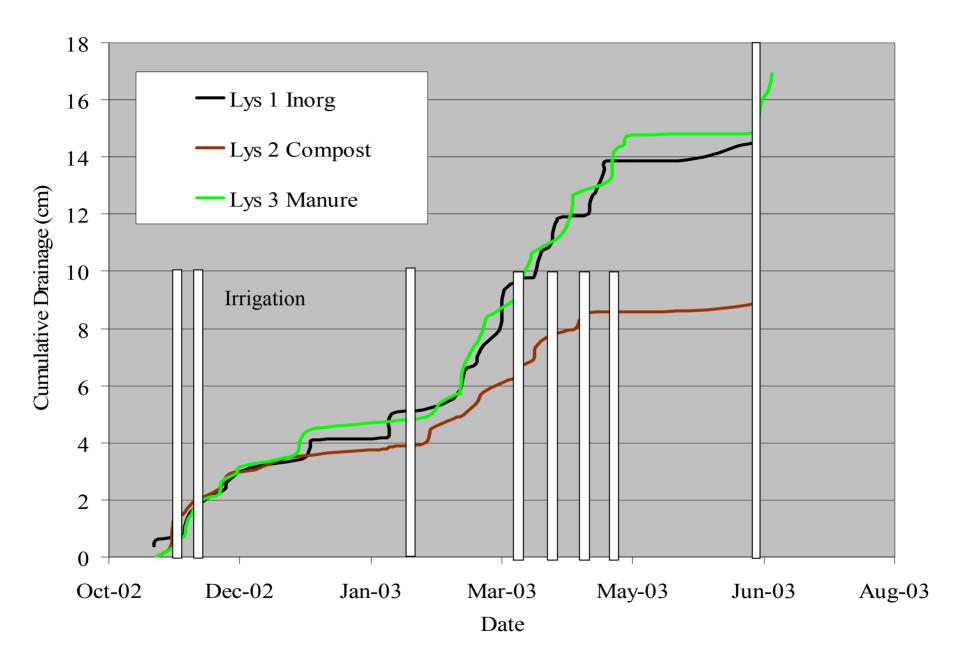
Leachate

Drainage and leachate samples were collected from all of the drainage lysimeters and the suction lysimeters. Only the drainage data has been analyzed at this time.



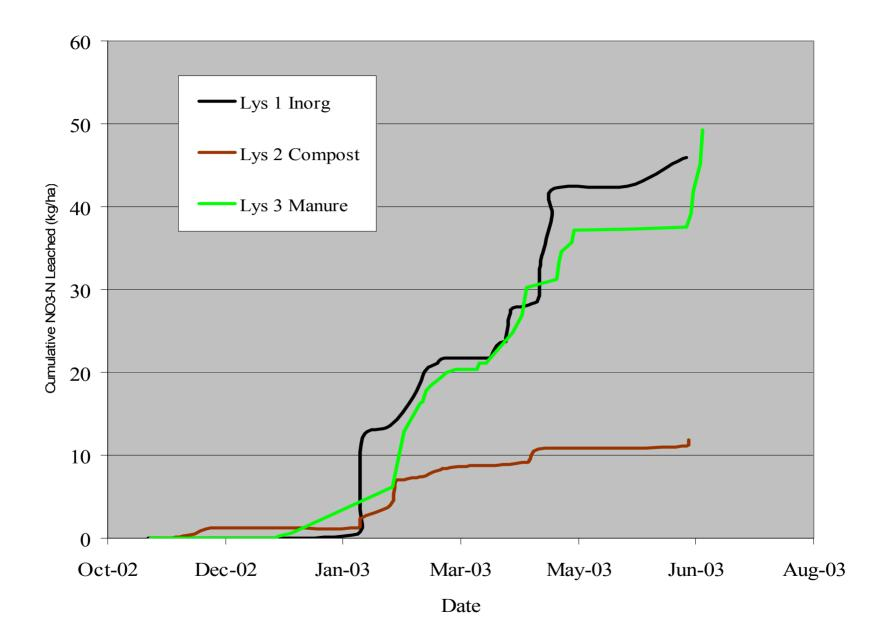
Lysimeters 1 and 3 (inorganic N and manure) have drained at approximately the same rate.

Lysimeter 2 (compost) has drained less – This may be due to lag time for drainage?



Leachate

Similarly, the amount of nitrogen lost in leaching was relatively equal for lysimeter 1 and 3 while lysimeter 2 leached less N.





This is the first cropping season – there's 3 more to go.

Indications are that the bacteria are present in the soil, soil water and irrigation water, but the levels change over time. However, bacteria in the soil does not automatically translate to bacteria in the soil water.



Estrogenic activity is high in both the irrigation and the drainage samples.

Nitrogen is being leached, but at the present the amounts are low.

Questions

m. America and an

Thanks to the

Arizona Department of Environmental Quality for their support